

DATASHEET

Opto Interrupter ITR9909

Features

- Fast response time
- High analytic
- Cut-off visible wavelength λp=940nm
- · High sensitivity
- Pb free
- This product itself will remain within RoHS compliant version
- · Copliance with EU REACH
- •Compliance Halogen Free. (Br<900 ppm , Cl<900ppm , Br+Cl<1500ppm)

Description

- The ITR9909consist of an infrared emitting diode and an NPN silicon phototransistor, encased side-by-side on converging optical axis in a black thermoplastic housing,
- The phototransistor receives radiation from the IR only . This is the normal situation.
- But when an object is in between , phototransistor could not receives the radiation.
- For additional component information , please refer to IR and PT

Applications

- Mouse Copier
- Switch Scanner
- Floppy disk driver
- Non-contact Switching
- · For Direct Board



Device Selection Guide

Device No.	Chip Materials	Lens Color		
IR	GaAlAs	Blue		
PT	Silicon	Black		

Absolute Maximum Ratings (Ta=25℃)

Parameter		Symbol	Ratings	Unit
Input	Power Dissipation at(or below) 25°C Free Air Temperature	Pd	75	mW
	Reverse Voltage	V_R	5	V
	Forward Current	l _F	50	mA
	Peak Forward Current (*1) Pulse width ≦100µs, Duty cycle=1%	I _{FP}	1	А
Output	Collector Power Dissipation	Pd	75	mW
	Collector Current	I _C	50	mA
	Collector-Emitter Voltage	B V _{CEO}	30	V
	Emitter-Collector Voltage	B V_{ECO}	5	V
Operating Temperature		Topr	-25~+85	$^{\circ}\mathbb{C}$
Storage Temperature		Tstg	-40~+85	$^{\circ}\mathbb{C}$
Lead Soldering Temperature (*2) (1/16 inch form body for 5 seconds)		Tsol	260	$^{\circ}$

(*1) $tw=100 \mu sec.$, T=10 msec. (*2) t=5 Sec



Electro-Optical Characteristics (Ta=25℃)

Parameter		Symbol	Min.	Тур.	Max.	Unit	Conditions
Input				1.2	1.5		I _F =20mA
	Forward Voltage	VF		1.4	1.85	V	IF=100mA, tp=100μ s,tp/T=0.01
				2.6	4.0		IF=1A,tp=100µ s,tp/T=0.01
	Reverse Current	I _R			10	μΑ	V _R =5V
	Peak Wavelength	λ_{P}		940		nm	I _F =20mA
Output	Dark C urrent	I _{CEO}			100	nA	V _{CE} =20V,Ee=0mW/cm ²
	C-E Saturation Voltage	V _{CE} (sat)			0.4	V	I _C =2mA Ee=1mW/cm ²
Transfer Characteristics	Collect Current	I _C (ON)	200			uA	V _{CE} =5V IF=20mA
	Rise time	t _r		15		µsec	V _{CE} =5V,I _C =1mA
	Fall time	t _f		15		µsec	,R _L =1000Ω

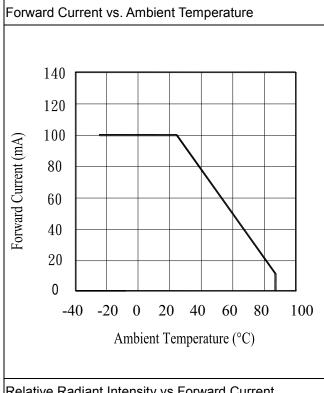
Note:

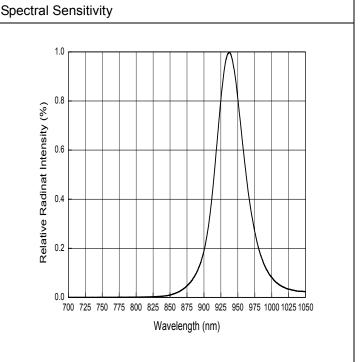
^{*}Measurement Uncertainty of Forward Voltage: ±0.1V

^{*}Measurement Uncertainty of Luminous Intensity: ±10%

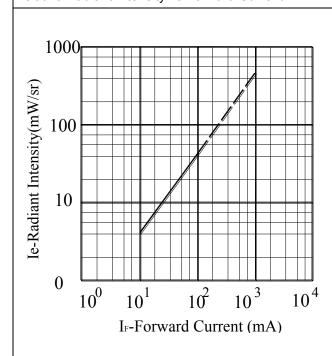
^{*}Measurement Uncertainty of Dominant Wavelength ±1.0nm

Typical Electrical/Optical/Characteristics Curves for IR

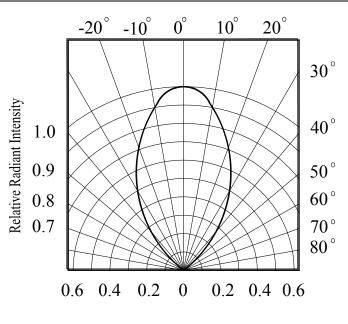




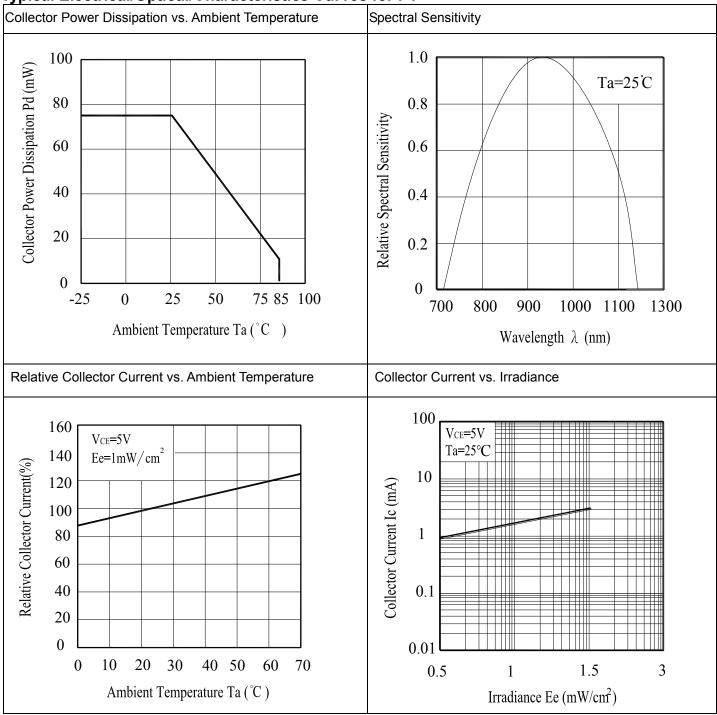
Relative Radiant Intensity vs Forward Current

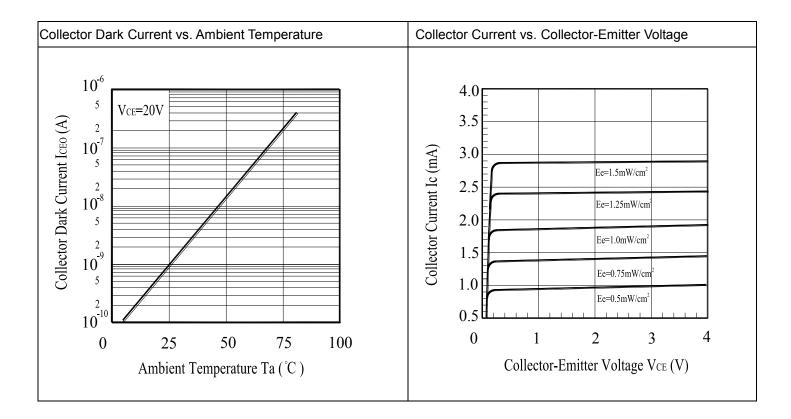


Relative Radiant Intensity vs Angular Displacement

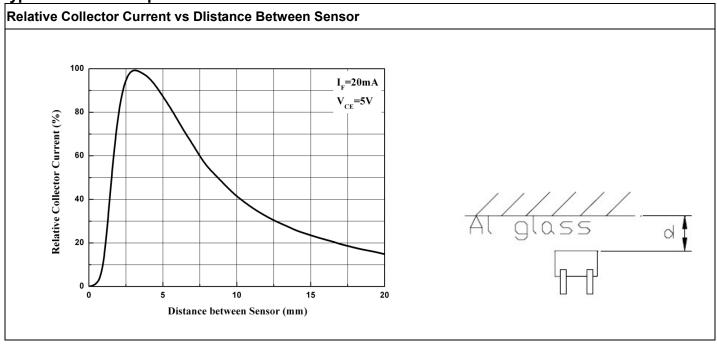


Typical Electrical/Optical/Characteristics Curves for PT



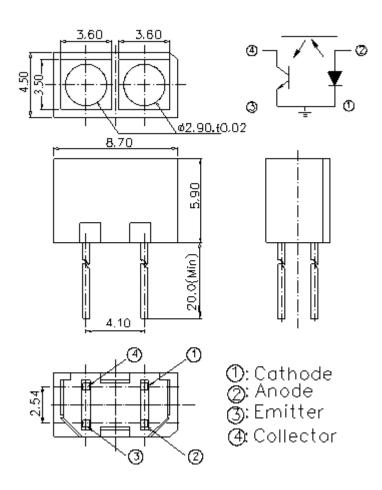


Typical Electrical/Optical/Characteristics Curves for ITR





Package Dimension



Note: Tolerances unless dimensions ±0.25mm




Packing Quantity Specification

1.150PCS/1 Bag, 5 Bags/1Box

2. 10Boxes/1Carton

Label Form Specification



- · CPN: Customer's Product Number
- P/N: Product Number
- QTY: Packing Quantity
- · CAT: Luminous Intensity Rank
- · HUE: Dom. Wavelength Rank
- REF: Forward Voltage Rank
- · LOT No: Lot Number
- X: Month
- · Reference: Identify Label Number

DISCLAIMER

- 1. EVERLIGHT reserves the right(s) on the adjustment of product material mix for the specification.
- 2. The product meets EVERLIGHT published specification for a period of twelve (12) months from date of shipment.
- 3. The graphs shown in this datasheet are representing typical data only and do not show guaranteed values.
- 4. When using this product, please observe the absolute maximum ratings and the instructions for using outlined in these specification sheets. EVERLIGHT assumes no responsibility for any damage resulting from the use of the product which does not comply with the absolute maximum ratings and the instructions included in these specification sheets.
- 5. These specification sheets include materials protected under copyright of EVERLIGHT. Reproduction in any form is prohibited without obtaining EVERLIGHT's prior consent.
- 6. This product is not intended to be used for military, aircraft, automotive, medical, life sustaining or life saving applications or any other application which can result in human injury or death. Please contact authorized Everlight sales agent for special application request.